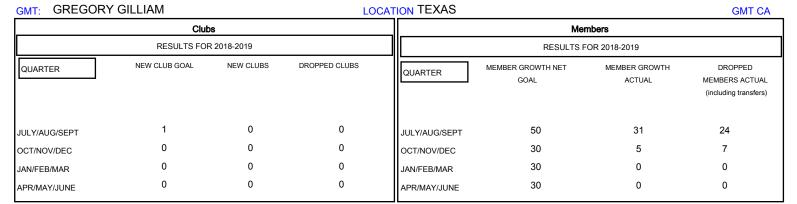
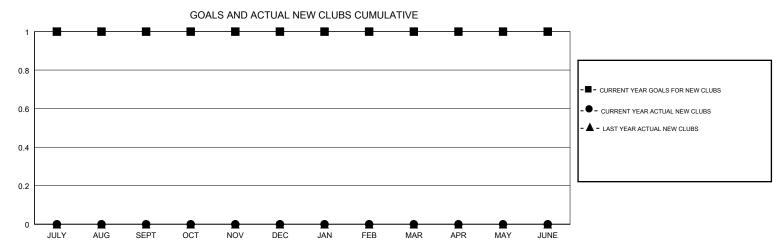


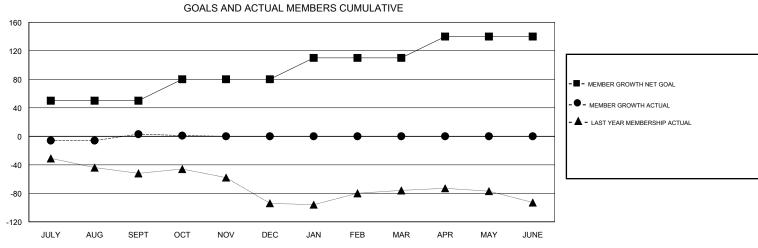
MONTHLY MEMBERSHIP PROGRESS REPORT

District 2 X2

Results as of: 10/31/2018







| DROPPED CLUBS: 0 DROPPED MEMBERS | | 17 CLUBS OF 41 ADDED 1 OR MORE NEW MEMBERS | GENDER DISTRIBUTION MALE 655 (63.35%) FEMALE 379 (36.65%) Women Percentage Fiscal Year Goal: 43% | |
|-----------------------------------|----|--|---|-----|
| DECEASED | 3 | CLICK HERE FOR CUMULATIVE MEMBERSHIP DATA | TOTAL FAMILY UNIT MEMBERS | 168 |
| CLUB CANCELLED | 0 | | | 84 |
| OTHER | 28 | | FAMILY MEMBERS PAYING HALF DUES | 84 |
| TOTAL | 31 | | | |